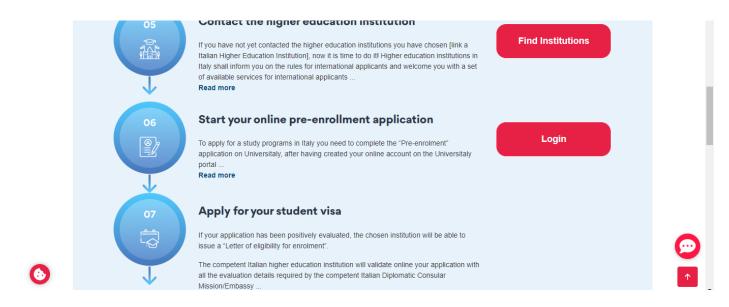
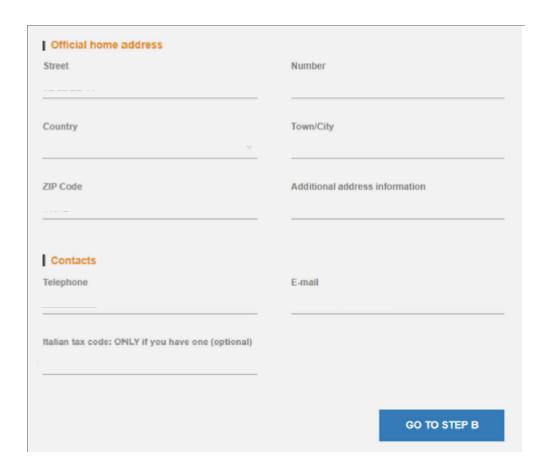
## **VISA APPLICATION**

You first need to **register** to Universitaly (https://www.universitaly.it/first-steps) to get your credentials.



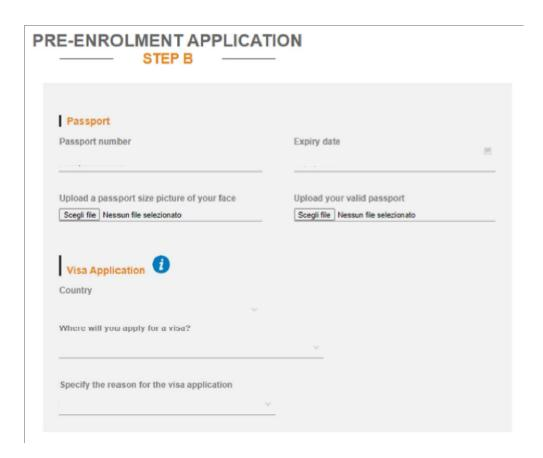
As soon as you have your username and password, **log in** to insert your **personal data**:

Choose the academic year in which ye	ou want to enro	ol / carry out the mobility	
Personal data			
Name		Surname	
Birth Date	8	Gender	,
Country of birth	~	Town/City of birth	
Current Citizenship 1		Current Citizenship 2	
Current Citizenship 3			

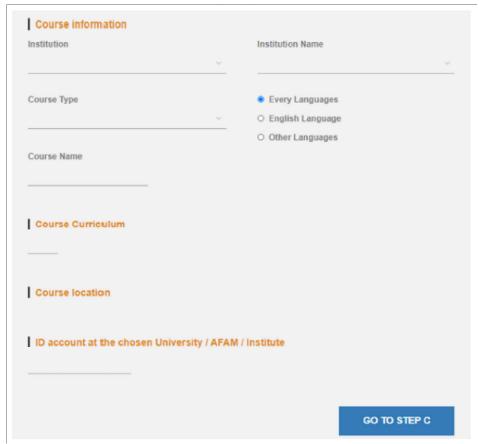


## Then you have

- to upload a copy of your passport (indicating passport number and expiry date),
- to upload a picture
- to indicate where and why you will apply for the visa



and to indicate the **data of the Italian University Course** you wish to attend:



These are the data you have to insert:

Institution: University School for Higher Education and Research

Institution Name: Scuola IMT Alti Studi Lucca

Corse Type: PhD Program

**English Language** 

Course Name: PhD Program in 1

Course Curriculum: 2

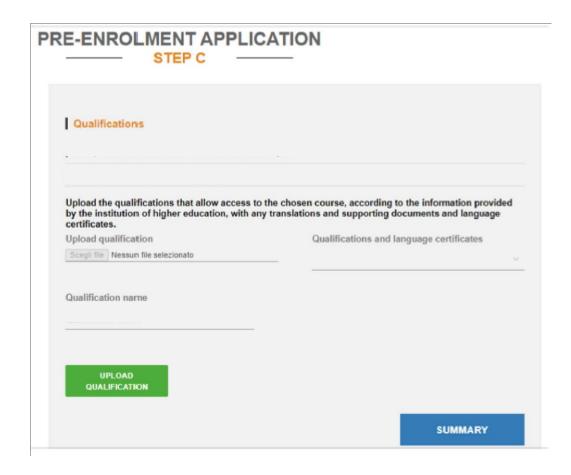
Course location: Lucca

ID account at the chosen University/AFAM/Institute: N/A

You are then required to upload the **title certificate** and the **transcript of records**:

<sup>&</sup>lt;sup>1</sup> If admitted to AMCH and/or MUST, please indicate "Cultural Systems"; if admitted to CSN and/or CM and/or LC and/or SQ, please indicate "Systems Science".

<sup>&</sup>lt;sup>2</sup> Select the track you have been admitted to.



When the application is submitted, we will check it: if all information and data are correct, we will confirm you are admitted to the Program you have indicated and the Italian Embassy/Consulate indicated in your application will be notified and will start evaluating your request.

You can check the status of your application logging in to <a href="https://www.universitaly.it/">https://www.universitaly.it/</a>.